Coventry Citywide Intelligence Hub

What is the Coventry Citywide Intelligence Hub?

The Coventry Citywide Intelligence Hub is a business intelligence dashboard that provides up-to-date metrics about Coventry.

What can it do?

The Citywide Intelligence Hub includes selected datasets from LGInform+, Fingertips, Nomis and the Office for National Statistics and blends them with bespoke datasets such as the Coventry Household Survey. Datasets are regularly kept up to date. Users can browse metrics using three views:







Profiler

shows a selected metric as a map, table or chart

Comparator


compare and contrast two metrics

Correlator

shows the correlation between any two metrics

Why use the Coventry Citywide Intelligence Hub?

The Citywide Intelligence Hub enables users to compare and contrast metrics from different sources, across different locations, between different time periods. By building in metrics from different sources, users save time as they can browse metrics using a single user interface. It is the only system that allows users to compare, contrast and correlate metrics from completely different sources.



Single source of truth

compare and contrast all kinds of metrics



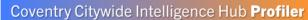
Consistent user interface

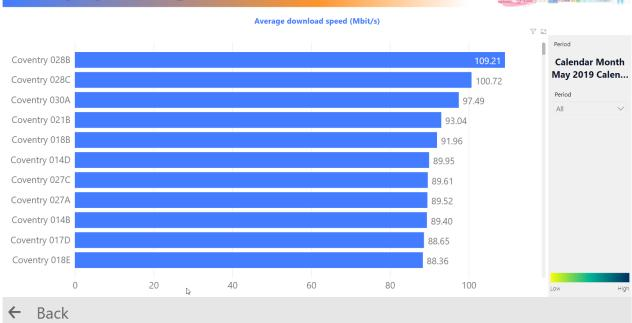
learn once use anywhere



Open and extensible

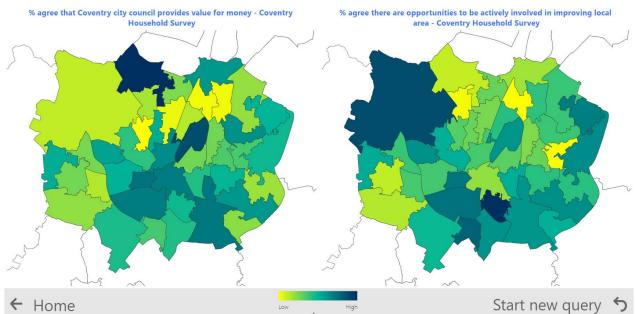
underlying dataset can be built upon





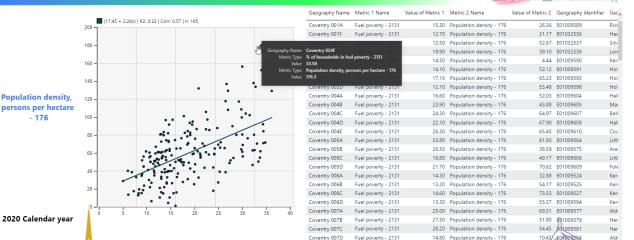






Coventry Citywide Intelligence Hub Correlator

% of households in fuel poverty - 2131



www.coventry.gov.uk/citywideintelhub